HONG KONG 2019 WASTE STATISTICS

At a Glance

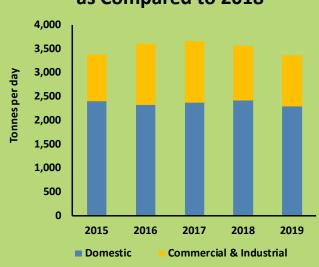
Municipal Solid Waste (MSW)



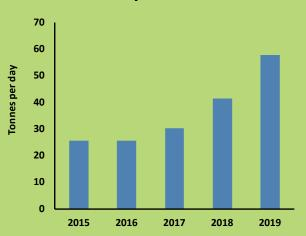
Per Capita Disposal Rate of MSW



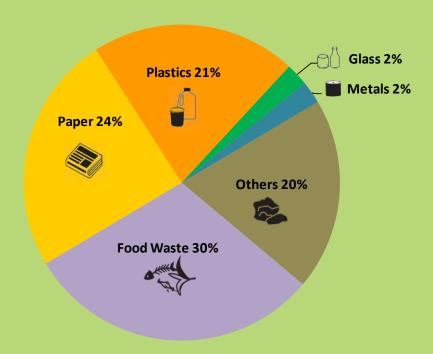
Food Waste Disposed of at Landfills Reduced by 5.9% as Compared to 2018



Glass
Recovered from MSW
Increased by 39%
as Compared to 2018



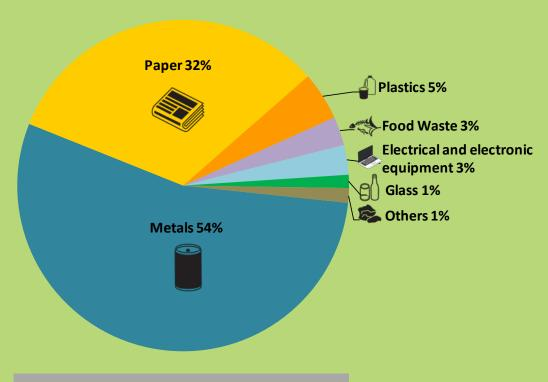
Composition of MSW Disposed of at Landfills in 2019



Total disposed quantity: 4.04 million tonnes

Note: Others include wood, rattan, textiles, household hazardous waste, bulky items and other putrescible/miscellaneous materials. Figures may not add up to 100% due to rounding.

Recyclables Recovered from MSW in 2019



Total recovered quantity: 1.64 million tonnes

Note: Others include wood, rubber tyres, textiles and yard waste. Figures may not add up to 100% due to rounding.